
An Ultra-precise Measurement of the Weak Mixing Angle with a 11 GeV Electron Beam at Jefferson Laboratory

Dustin McNulty
UMass
mcnulty@jlab.org
June 2, 2010



An Ultra-precise Measurement of the Weak Mixing Angle with a 11 GeV Electron Beam at Jefferson Laboratory

Outline


Intro: (fully approved at PAC34)
 Moller Scattering, A_{PV} Measurement
 Proposed Measurement Details
 Goals and Motivation

Experimental Setup/Design
 Details: Beam, Target, Spectrometer

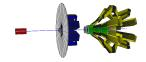
Simulation Studies

New Challenges

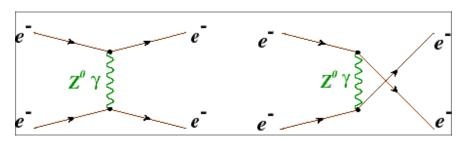
• Timeline and Status



- MOLLER Measurement of Lepton-Lepton Electroweak Reaction
- ~ 100 authors from 30 institutions, with veterans from all the JLab parity violating experiments



Moller Scattering, A_{PV} Measurement



• Purely leptonic reaction provides clean probe of weak neutral current interactions via parity violating electroweak interference

$$A_{PV} = m_e E_{lab} \frac{G_F}{\sqrt{2}\pi\alpha} \frac{4\sin^2\theta}{(3 + \cos^2\theta)^2} Q_W^e,$$
 (1)


$$Q_{\mathbf{W}}^{\mathbf{e}} \equiv 4 \cdot \mathbf{g}_{\mathbf{V}}^{\mathbf{e}} \cdot \mathbf{g}_{\mathbf{A}}^{\mathbf{e}} = (1 - 4\sin^2\theta_{\mathbf{W}}) \tag{2}$$

• e_{beam}^- : 11GeV, 85 μ A, 85% polarization

$$\rightarrow \langle Q^2 \rangle = 0.0056 \text{ (GeV/c)}^2, \langle A_{PV} \rangle = 35.6 \text{ppb}$$

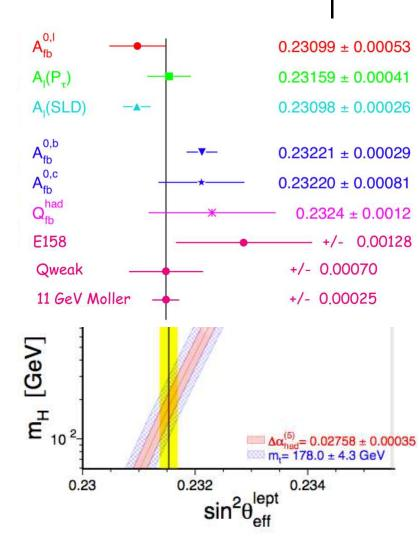
• For 38 week run: $\delta(A_{PV}) = 0.74 \text{ppb}$, $\delta(Q_W^e) = \pm 2.1(\text{stat}) \pm 1.0(\text{syst})$:


$$\rightarrow \delta(\theta_W) = \pm 0.00026(stat) \pm 0.00012(syst) \sim 0.1\%$$
 precision!

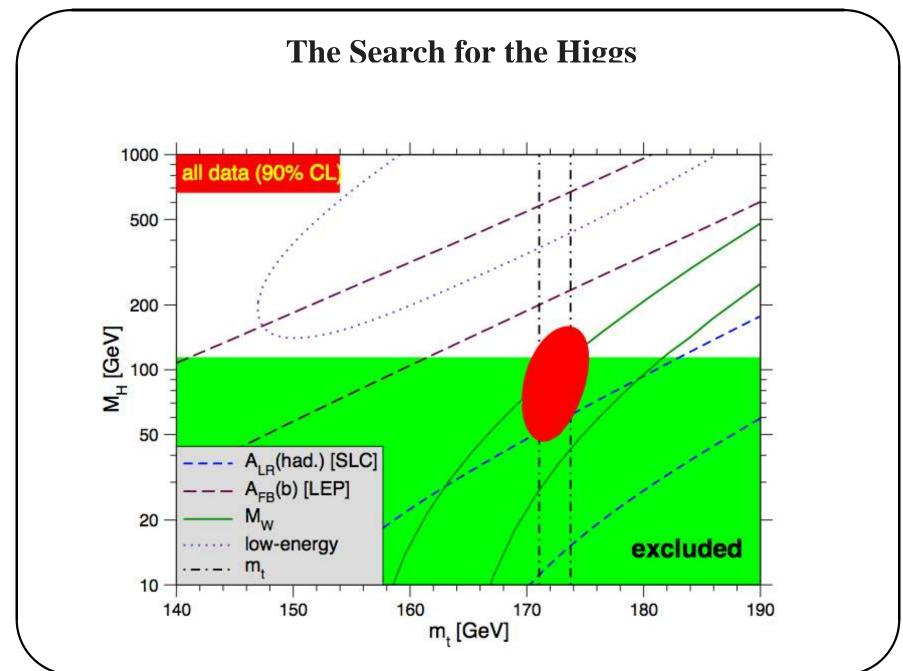


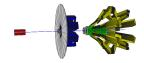
Physics Motivation: $\sin^2 \theta_W$, the Higgs Mass, and Beyond the Standard Model

- World data avg: $\sin^2 \theta_W = 0.23122(17)$ => $m_H = 89^{+38}_{-28}$ GeV (favors SUSY, rules out Technicolor)
- Avg dominated by two measurements separated by 3σ :
- \rightarrow A₁(SLD) : 0.2310(3), => m_H = 35⁺²⁶₋₁₇ GeV rules out SM!
- \rightarrow A_{fb}^{0,1}: 0.2322(3), => m_H = 480⁺³⁵⁰₋₂₃₀ GeV rules out SUSY, favors Technicolor
 - Proposed measurement precise enough to effect the central value of $\sin^2\!\theta_W$ and its implications for m_H



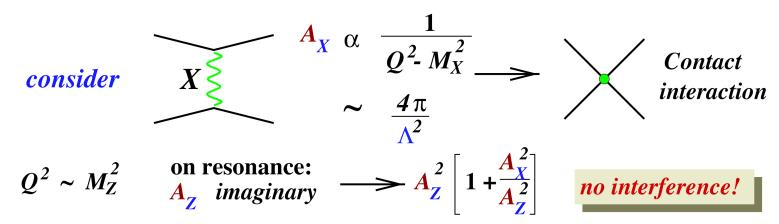




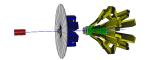


Establishing Limits for New Contact Interactions (Off the Z Resonance)

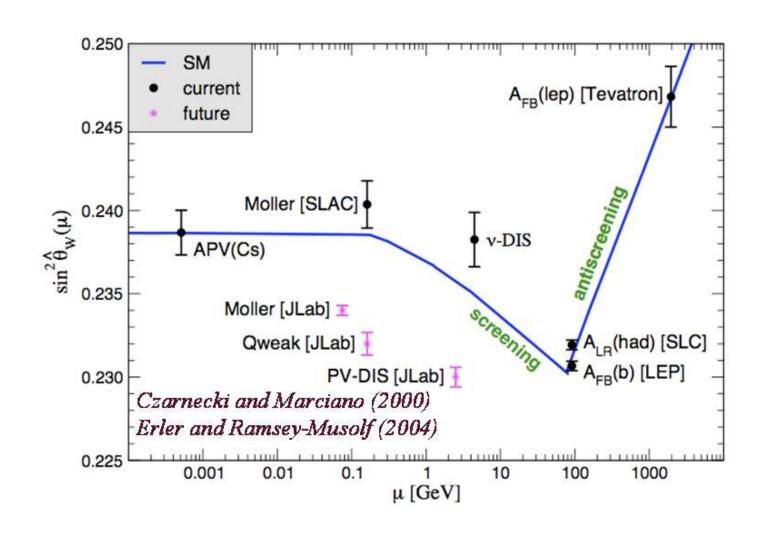
Important component of indirect signatures for"new physics"




- Proposed Measurement will reach $\sim 7.5 \text{TeV}$ interaction scale
- Best current limits on 4e⁻ contact interac. come from LEP, LEPII: $\Lambda/g \sim 5$ TeV, but insensitive to $|g_{RR}^2 g_{LL}^2|$
- Near the Z resonance, new physics interactions (e.g. Z_X' exchange) don't visibly mix with standard model A_Z (Collider Experiments)
- This underscores importance of low energy measurements of Q_W^e : E158, Qweak, PVDIS, and 12GeV Moller

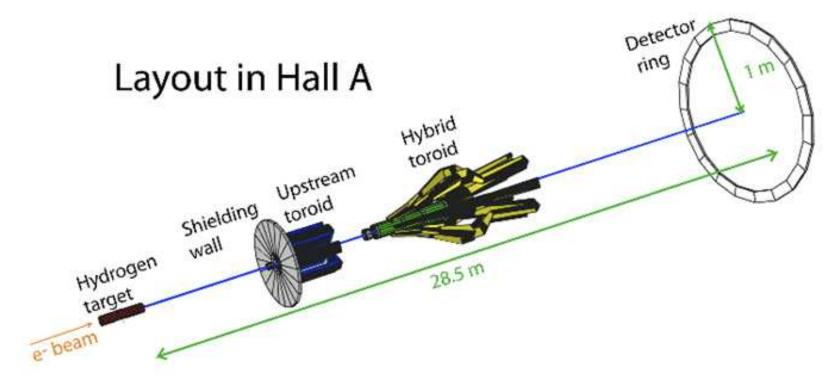


Current and Future $\sin^2\theta_W$ Measurements

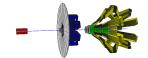




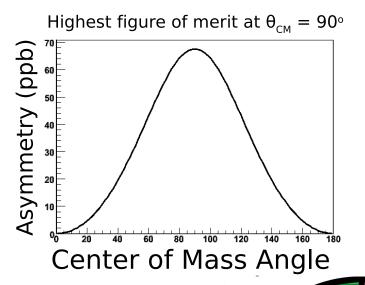
Experimental Setup/Design

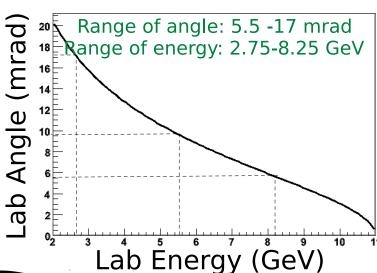


- Long and skinny design (\sim 30m from target to detector)
- 150cm lH₂ target
- Novel two toroid spectrometer design (prebender and hybrid) with full azimuthal acceptance
- Flux integrating detector ring with azimuthal and radial segmentation

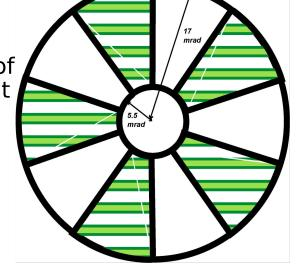


Optimized Spectrometer ($\sim 100\%$ Acceptance)

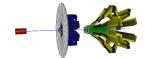




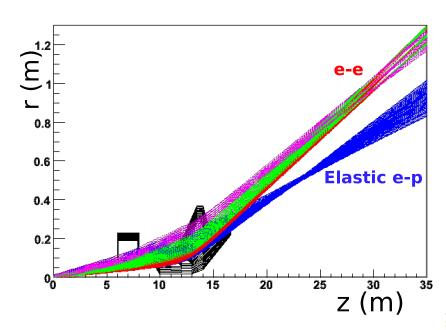
All of those rays of θ_{CM} =[90,120] that you don't get here...



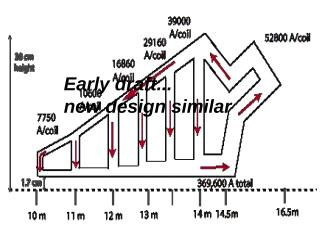
... are collected as θ_{CM} =[60,90] over here!

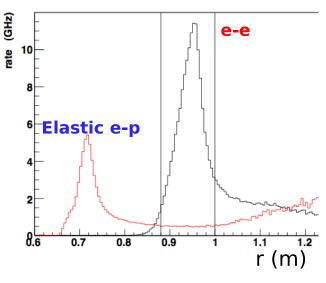



Toroid Design Concept



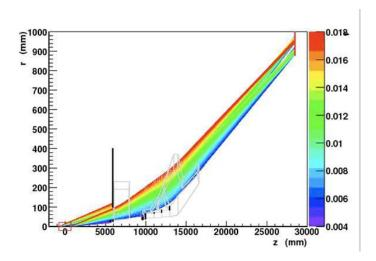
--Two Toroid design facilitates signal and bkgd separation while focusing Moller events onto narrow detector ring



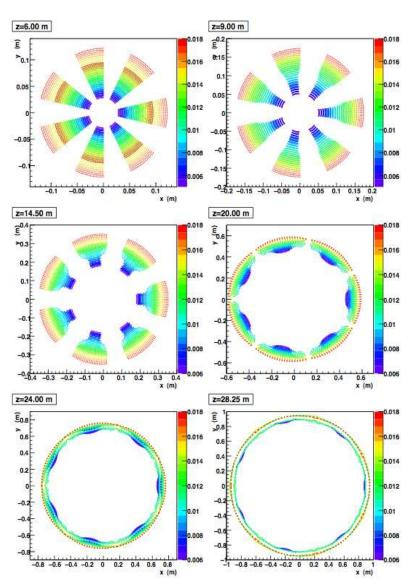





Optics Raytrace



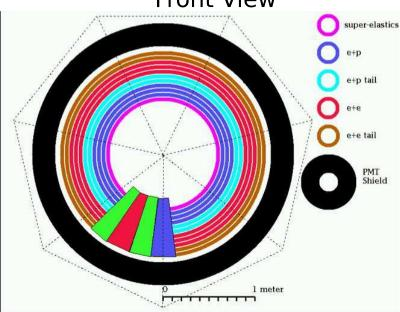
--Defocusing effects results in population of full azimuth



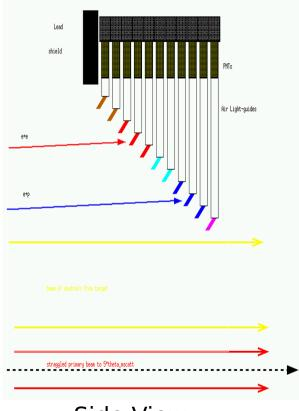



Main Detector Reference Design

Front View



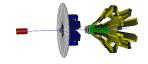
- --Rad-hard flux, integrating detectors
- --Radial segmentation for systematic checks (backgrounds)
- --Azimuthal segmentation for systematic checks (e.g. parity conserving $cos(\phi)$ asym, azimuthal defocusing, beam sensitivities, backgrounds, etc.)
- --Ancillary detectors (not shown): Tracking, pion, and lumi





New Challenges

- 150GHz total detected Moller event rate
 - \rightarrow Must flip pockels cell at \sim 2kHz
 - → 80ppm pulse-to-pulse statistical fluctuations
 - Electronic noise and density fluctuations $< 10^{-5}$
 - Pulse-to-pulse beam monitoring res. a few microns at 1kHz
- 0.5nm/0.05nrad control of beam on target
 - → Requires improvement on control of pol. src. laser transport
 - → Improved methods of "slow helicity reversal" (double wien)
- Target requires \sim 5kW of cooling power at 85 μ A I_{beam}
- Full azimuthal acceptance with θ_{lab} between 5 and 17mrad
 - → Aggressive spectrometer design
 - → Complex collimation and shielding issues
- Robust and redundant 0.4% beam polarimetry
 - → Plan to pursue both Compton and atomic Hydrogen techniques



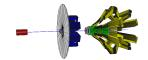
Timeline and Status

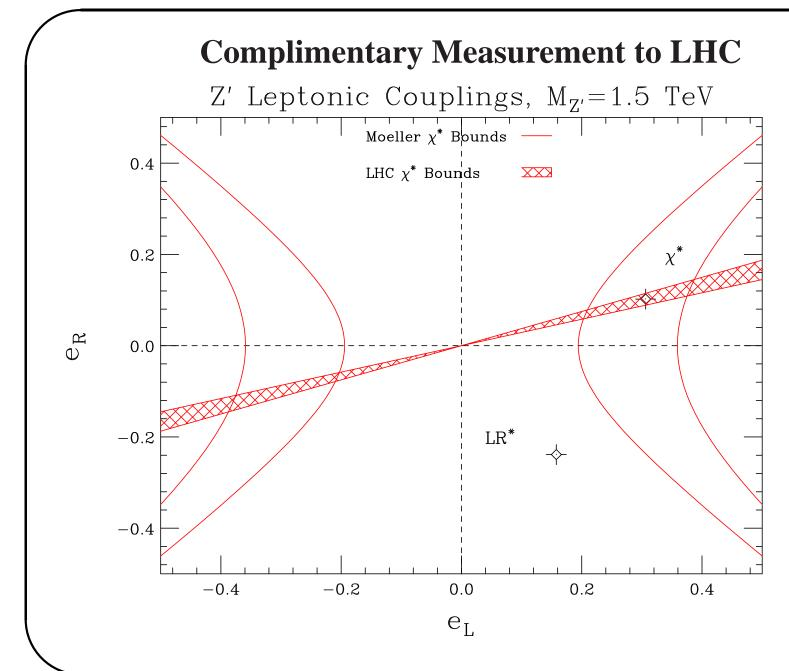
• JLab PAC 34 - full approval - strong endorsement


"The proposed physics reach is outstanding and capable of making this effort a flagship experiment at JLab. The PAC believes the mission of this experiment... is so important that the Laboratory should make every effort to support the securing of the resources required"

- Detailed cost estimates and R&D plan formulation underway
- Working with lab management to prepare funding request (DOE,
 NSF, and international funding agencies)
- First review (JLab director's review) took place last January Addressed charges: Physics case, and experimental approach
- Construction/Installation: 2012 2015
- Experiment likely to have two running periods: The first 6 months, and second 2 years

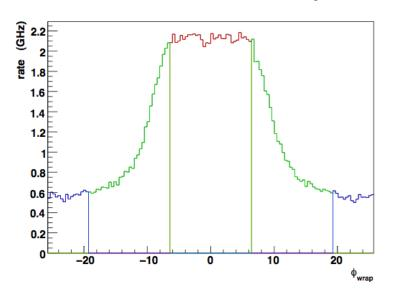


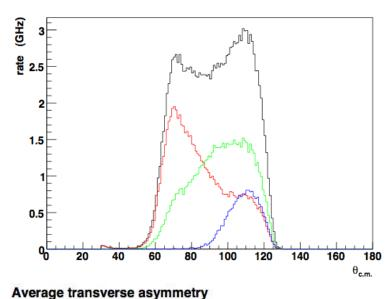






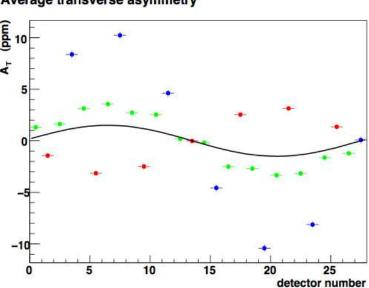
Transverse Asymmetry Measurement







--A_T \sim 12 parts per million ... 3 orders of magnitude bigger than A_{PV}

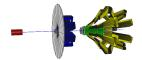
--We must be sure that this averages to a negligible contribution!





Magnet Design





Main Detector Reference Design

